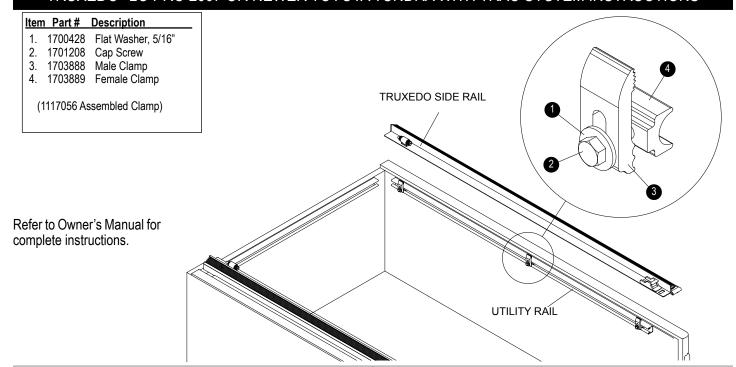
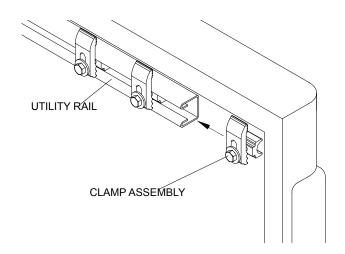
TRUXEDO® LO PRO 2007 OR NEWER TOYOTA TUNDRA WITH TRAC SYSTEM INSTRUCTIONS

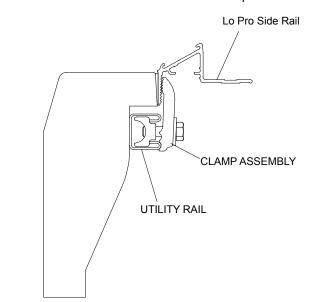


STEP 1: Insert clamp assemblies into utility rails, three on each side of pickup bed.



STEP 2: Evenly space 3 clamp assemblies along utility rail.

STEP 3: Refer to owner's manual for side rail placement.



CAUTION

Tighten clamp assemblies securely on side rails before driving vehicle.

NOTE: See Owner's Manual for cover installation.



